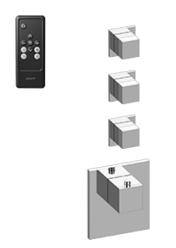
SHOWER Aqua-Sense M-Series Thermostatic Shower System -Shower **AQ4.000SC-SH0**







Information

- 3/4" thermostatic valve and trim
- 3/4" stop/volume control valve and trim (3 pieces)
- Rainfall, rain curtain and cascade water functions
- Showerhead features no-clog, easy-clean spray nozzles
- Wall-mounted, battery-powered controller and holder; controls LED chromotherapy lighting
- Optional extension kit
- Additional valve details and flow rates
- Showerhead flow rate \leq 1.8 gpm

Finishes







Information

- 12.9 gpm @ 60 psi
- 3/4" universal inlets
- Built-in service stops
- Stacking outlet feature
- Complete serviceability from front of all units
- Supplied with protective plastic cover
- CalGreen compliant dependent on functions

Finishes



Polished Chrome





Product Features

- 12.9 gpm @ 60 psi
- 3/4" universal inlets
- Built-in service stops
- Stacking outlet feature
- Complete serviceability from front of all units
- Supplied with protective plastic cover
- CalGreen compliant
 dependent on functions

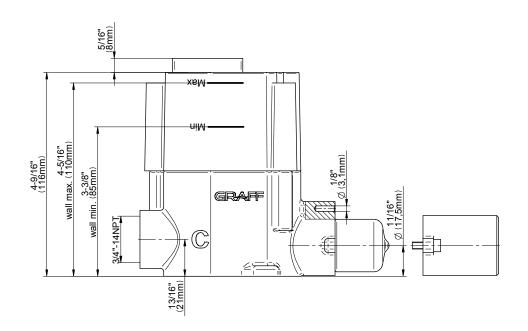
Code Compliance

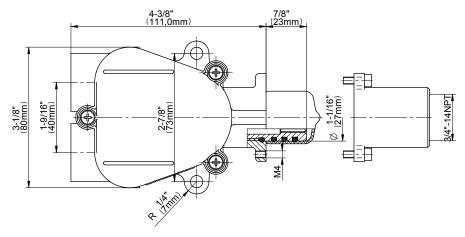
CALGreen

Warranty

Limited lifetime warranty

For complete warranty information go to www.graff-designs.com/en/info/faqs

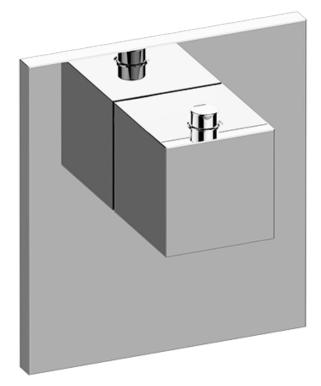




The measurements shown are for reference only. Products and specifications shown are subject to change without notice. Revised 3/2016. <u>www.graff-designs.com</u> | phone: 800-954-4723

SHOWER M-Series Square Thermostatic Valve Trim Plate and Handle **G-8043-SH-T**





Information

- Single metal handle
- Decorative trim plate
- Use with G-8006 thermostatic rough valve
- To complete package, you must order rough valve


Finishes



Chrome

SHOWER Stop/Volume Control Valve with Pass Through **G-8076**





Information

- 12.3 gpm @ 60 psi
- 3/4" universal inlets/outlets with female threads
- Stacking inlet and pass-through port feature
- Supplied with protective plastic cover
- CalGreen compliant dependent on functions

Finishes







Product Features

- 13.2 gpm @ 60 psi
- 3/4" universal inlets/outlets with female threads
- Stacking inlet and pass-through port feature
- Supplied with protective plastic cover
- CalGreen compliant dependent on functions

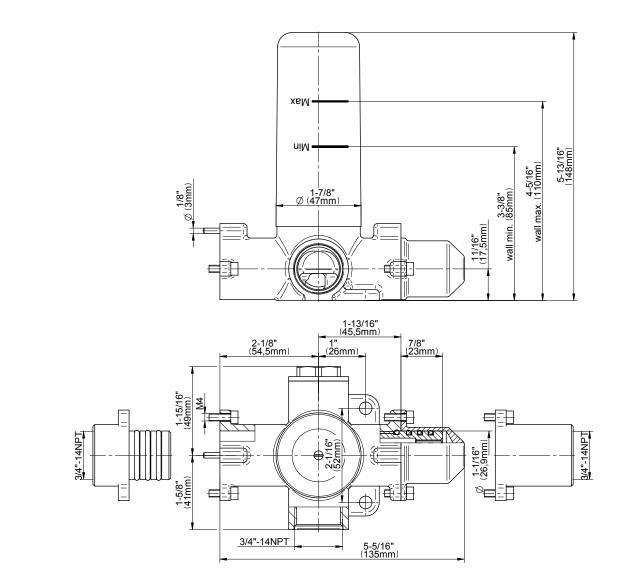
Code Compliance

CALGreen

Warranty


• Limited lifetime warranty

For complete warranty information go to www.graff-faucets.com/en/info/faqs



The measurements shown are for reference only. Products and specifications shown are subject to change without notice. Revised 3/2016. <u>www.graff-faucets.com</u> | phone: 800-954-4723





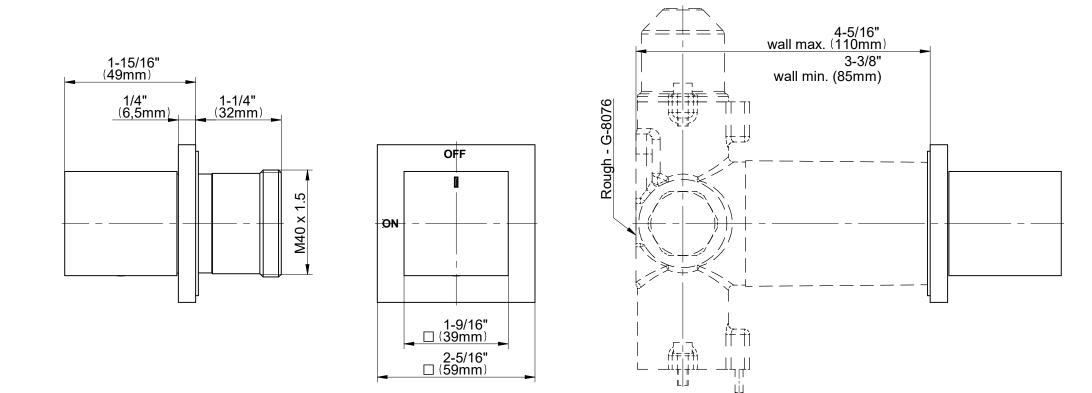
Information

- Single metal handle
- Decorative trim plate
- Use with G-8076 Stop/Volume Control rough valve with Pass-Through or G-8077 Stop/Volume Control rough valve
- To complete package, you must order rough valve

Finishes




G-8098-SH1-T Odcinający -trim Series





SHOWER Ceiling-Mount Showerhead System **G-8221**





Information

- Rainfall, rain curtain and cascade water functions
- 6-color LED chromotherapy lighting
- · Battery powered LED controller with wall-mounted holder
- No-clog, easy-clean spray nozzles
- Showerhead flow rate $\leq 1.8 \text{ max gpm}$
- Requires a separate water supply line for each feature
- CALGreen

Finishes



Polished Chrome



													2							
•			. *										•				٠			
	٠		٠						٠				•	٠			٠			
•	٠	٠		٠	٠					起							٠	٠		
												۰.		• •						
							2.5	22	15	• •	1	*	23	1.1						
								12		23	2	2	24							
									88		1	×.	ε,							
					1					* *	۰	8	•		0.1					
			24				22		22	22		23	2	20					 	
•																				
•						٠.			٠				•	٠		٠				
•									٠				•33	•	٠					

Product Features

- Rainfall, rain curtain and cascade
 water functions
- 6-color LED chromotherapy lighting
- Battery powered LED controller
 with wall-mounted holder
- No-clog, easy-clean spray nozzles
- Showerhead flow rate ≤ 1.8 max
- gpm
 Requires a separate water supply line for each feature

Available Finishes

Stainless Polished
 G-8221-SP

Code Compliance

CALGreen

Warranty

Limited lifetime warranty

For complete warranty information go to https://www.graff-faucets.com/en/info/faqs

17-11/16" (450 mm)

23-5/8" (600 mm)

The measurements shown are for reference only. Products and specifications shown are subject to change without notice. Revised 12/2022 <u>www.graff-designs.com</u> | phone: 800-954-4723