





Information

- Installs on 8" centers
- Swivel spout
- Aerated flow rate ≤1.8 max gpm, side spray flow rate ≤1.8 max gpm
- Includes matching independent side spray w/ progressive valve and dual-function spray/stream pull-out sprayhead
- Reverse osmosis compatible
- ADA
- CALGreen

Finishes









Polished Nickel PVD®



Polished Tuscan



Rose Gold / Polished Bronze PVD ${
m ext{ iny PVD}}{
m ext{ iny Copper PVD}}{
m ext{ iny R}}$



Satin Gold $\mathsf{PVD}\, {}^{\circledR}$



 $\mathsf{SteeInox}\, \mathbb{B}$ (Satin Nickel) Brushed Brass



Warm Bronze $\mathsf{PVD}\, \mathbb{R}$



Architectural White





Product Features

- Installs on 8" centers
- Swivel spout
- Aerated flow rate ≤ 1.8 max gpm,
 side spray flow rate ≤ 1.8 max gpm
- Includes matching independent side spray w/progressive valve and dualfunction spray/stream pull-out sprayhead

Available Finishes

- Polished Chrome
 G-4895-LM49-PC
- Polished Nickel
 G-4895-LM49-PN
- Brushed Nickel G-4895-LM49-SN
- Olive Bronze*G-4895-LM49-OB*

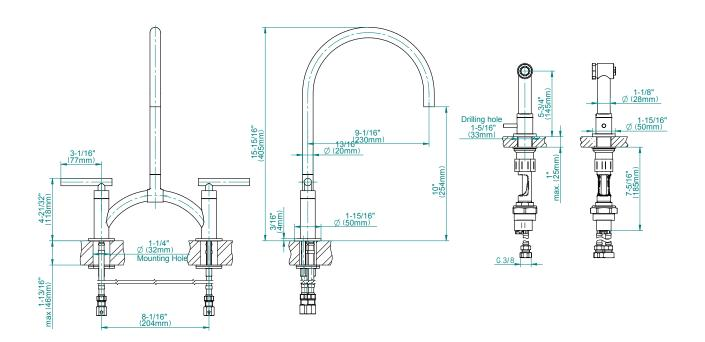
Code Compliance

- CALGreen
- ADA

Warranty

Limited lifetime warranty

For complete warranty information go to https://www.graff-faucets.com/en/info/faqs



^{*} Special order finish- call for availability

G-4890-LM49





Information

- Installs on 8" centers
- Swivel spout
- Aerated flow rate ≤1.8 max gpm
- Reverse osmosis compatible
- ADA
- CALGreen

Finishes



Polished Polished Rose Gold / Satin Gold Steelnox® Vintage Warm Bronze Nickel Nickel PVD® Tuscan Polished PVD® (Satin Nickel) Brushed Brass PVD® Bronze PVD® Copper PVD®







Product Features

- Installs on 8" centers
- Swivel spout
- Aerated flow rate ≤1.8 max gpm

Available Finishes

- Polished Chrome
 G-4890-LM49-PC
- Brushed Nickel G-4890-LM49-BNi
- Polished Nickel
 G-4890-LM49-PN
- Olive Bronze™ G-4890-LM49-OB

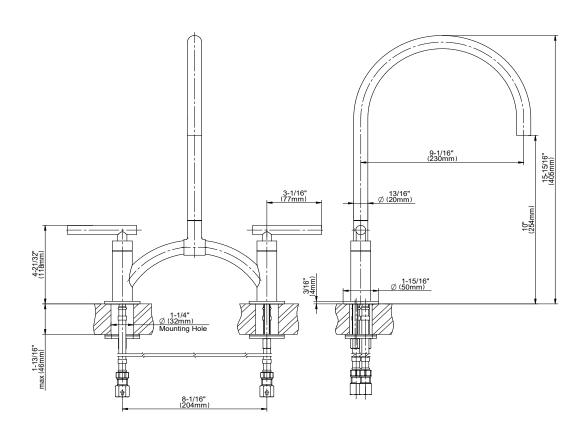
Code Compliance

- ADA
- CALGreen

Warranty

Limited lifetime warranty

For complete warranty information go to: www.graff-faucets.com/en/info/faqs







Information

- Single-hole installation
- Single lever handle
- Dual-function spray/stream pullout sprayhead
- Progressive valve controls water temperature
- Aerated flow rate ≤ 1.8 max gpm
- CALGreen

Finishes









Product Features

- Single-hole installation
- Single lever handle
- Dual-function spray/stream pullout sprayhead
- Progressive valve controls water temperature
- Aerated flow rate ≤ 1.8 max gpm

Available Finishes

- Polished Chrome G-9935-PC
- Polished NickelG-9935-PN
- Brushed Nickel
 G-9935-SN
- Olive Bronze*
 G-9935-OB*

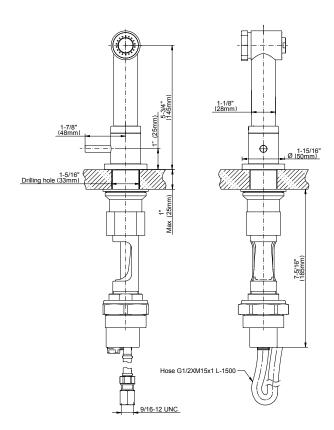
Code Compliance

CALGreen

Warranty

Limited lifetime warranty

For complete warranty information go to https://www.graff-faucets.com/en/info/faqs



^{*} Special order finish- call for availability